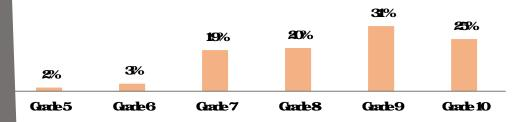
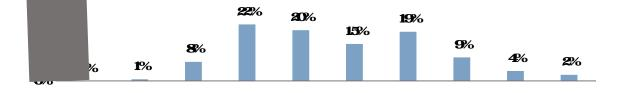
Sex			
	Sex	Academic Rofession Services	al Tiotal

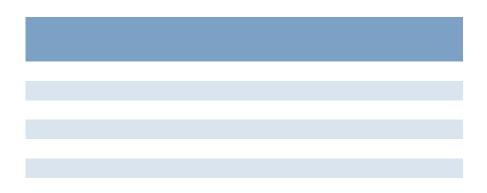
# Academicstaff: Distribution of male staff across gades

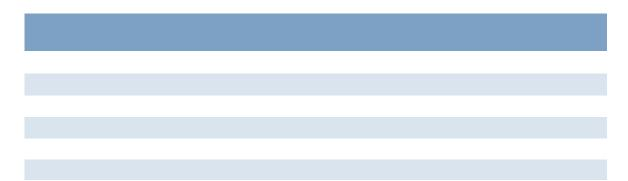


### rofessional services staff by gade

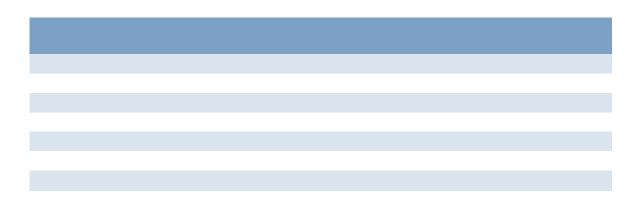
न्त	Female	Male	%Femalein gade	Total
	0	0		0
	6	SLIP	66%	SLPP
	×	28	70%	<b>9</b> 8
		60	78%	252
		77	75%	230
			65%	<b>194</b>
			<b>G</b> %	277
				165
				58

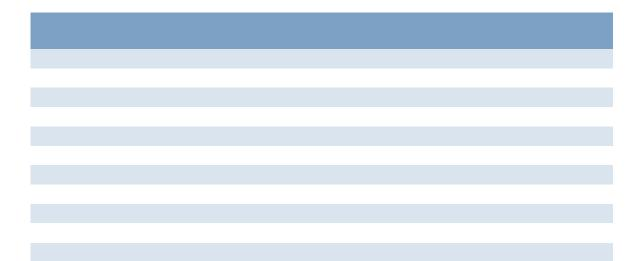






Rhnicity	Academic Professional services	Total
BAME		

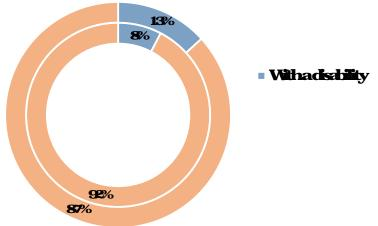




### Basic disability break down of staff by function

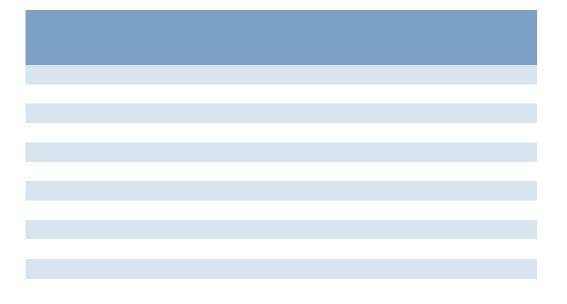
Disability	Academic	<b>Professional</b> services	Total
Withadisability	112	174	<b>28</b> 6
Noknowndisability	1,317	<b>1,14</b> B	<b>2,490</b>
<b>Total FIE</b>	1,458	1,317	2,776

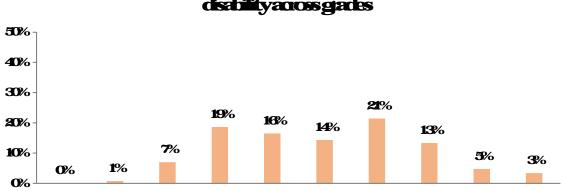
### Basic disability break down of staff by function



### **Basic disability break down of academic staff by grade**

Grade	Witha disability	Nokrown diszbility	%witha cisabilityin gade	Total
Grade 5	SLIP	21	SLIP	SLIPP
Grade 6	11	61	15%	72
Grade 7	26	281	9%	307
Grade8	18	281	6%	<b>299</b>
Grade 9	37	431	8%	468
Grade 10	18	272	6%	<b>290</b>
<b>Total FIE</b>	SLPP	<b>1,347</b>	SLPP	SLIP





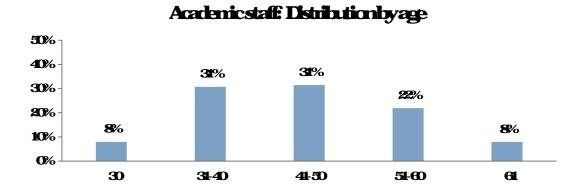


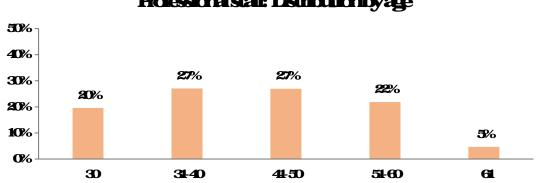


#### Age

### Agegoups of staff by function

Agegap	Academic	Pofessional services	Total
30	116	258	374
31-40	<b>418</b>	356	804
41-50	459	355	814
51-60	319	238	607
61	116	61	177
Urknown	SLIP	0	SLPP
<b>Total FIE</b>	SUPP	1,317	SUPP





## **Rofessional staff: Distribution by age**