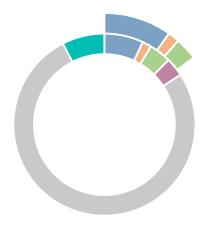


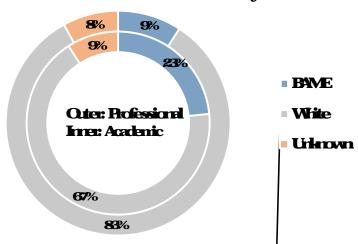
Grade	Female	Male	



#### **Basicethrichealdownofstaffbyfuntion**

Hiricity	Academic	Professional services	Total
BAME	437	<b>13</b> l	<b>571</b>
White	1,260	1,210	2470
Urknown	170	117	287
Total HE	1,867	1,41	3328

### **Basicethrichealdownofstaffbyfurdion**



#### **Basicethricity of academic staff by gade**

Grade	BAME	Wite	Urknown	%BAMEin gade	Total
Grade 5	41	87	28	<b>32</b> %	156
Grade 6	61	133	29	<b>32</b> %	226
Grade 7	98	230	19	30%	347
Grade 8	83	216	27	28%	325
Grade9	114	355	27	<b>24</b> %	496
Grade 10	<b>37</b>	239	40	13%	316
Total RE	437	1,260	170	<b>27</b> %	1,867

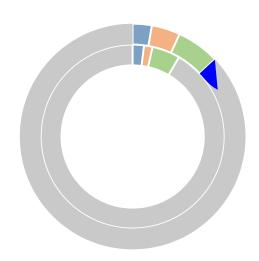
#### Basicethricity of professional services staff by grade

Gade	BAME	White	Urknown	%BAMEin gade	Total
Grade 1	O	O	O		0
Grade 2	6	12	12	33%	30
Grade3	10	87	14	10%	110
Grade4	29	219	11	11%	289
Grade 5	20	209	19	9%	248
Grade 6	14	185	11	7%	210
Grade 7	39	243	18	14%	300
Grade 8	12	142	19	<b>8</b> %	173
Grade9	SUP	<b>5</b> 0	7	SUP	SUPP
Grade 10	SUP	33	7	SUP	SUPP
Total HE	SUPP	1,210	117	SUP	SUPP

# Disability


### Grouped disability break down of staff by function

Disability	Academic	Professional services	Total
Aspecific learning difference	<b>37</b>	40	77
Mental health condition	28	ക	88
Otherdisability	92	90	182
Noknown disability	1,710	1,271	2981
Total RPE	1,865	1,461	3328



### **Basic disability break down of staff by function**

Disability	Academic	Professional services	Total
Withadisability	157	190	347
Noknowndisability	1,710	1,271	2,981
Total HPE	1,867	1,461	3328



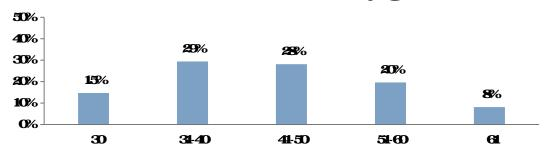
ity beakdown of professional staff by grade

Witha disability	Nolmown disability	%witha disability in gade	Total	
o	0		O	
	<b>30</b>		<b>30</b>	
	91	<b>15</b> %	110	
	5	<b>15</b> %	289	
		18%	248	
		16%	<b>210</b>	
			<b>300</b>	
			173	

#### Agegoups of staff by function

<b>7-8-9-1</b>	<del></del>		
Agegrup	Academic	Professional services	Total
30	274	287	<b>561</b>
31-40	<b>548</b>	390	938
41-50	525	<b>400</b>	925
<b>51-60</b>	366	312	678
61	152	73	225
Urknown	SUP	0	SUPP
Tetal REE	Q PP	1.461	<b>AB</b>

# Academicstaff: Distribution by age



# **Rofessional staff: Distribution by age**

